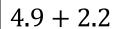
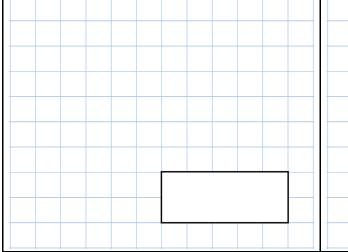
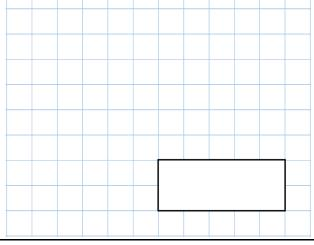


28th February



$$5,000 \div 10$$



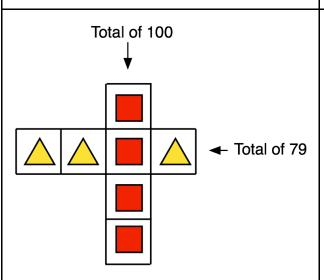


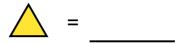
Match each measurement to the type of angle.

- 180°
- Reflex angle
- Acute angle
- Straight line
- 198°

94°

Right angle Obtuse angle





Each shape stands for a number

Work out the value of each shape