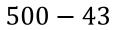
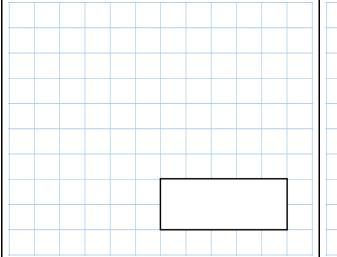
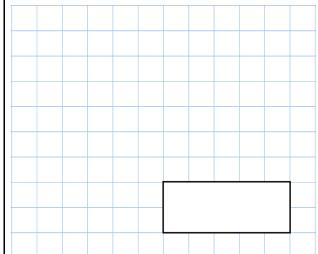


## 25th July

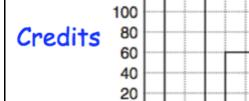
$$34 + 81$$







The bar chart shows how many credits Year 6 were given on Monday and Tuesday How many credits did Year 6 get on Tuesday?



0

Mon

Tues

140 120

How many credits did Year 6 get in **total** on Monday and Tuesday?

43	14	40	56	33
19	46	28	20	17

What is the biggest number you can get by **adding** any two numbers from the grid?